Pupil Personnel Services Supports for Students and Families

2025-2026 School Year Projections



Who are we?

- School Nurses
- Special Education Administrators, Teachers
 & Secretarial Staff
- School Psychologists
- School Social Workers
- Speech-Language Pathologists
- School Counselors
- Occupational Therapists
- Physical Therapists
- School Resource Officers
- Greeters
- Home Tutors
- Secretaries

What do we do?

- Special Education
- Section 504; District 504 Coordinator for Students
- School Health Services
- (School Safety and Security; Chief Emergency Officer)
- Home Instruction
- McKinney-Vento Displaced Students Liaison
- Dignity for All Students Act (DASA);
 District Coordinator
- Central Registration
- Wellness; Wellness Coordinator

How many of us?

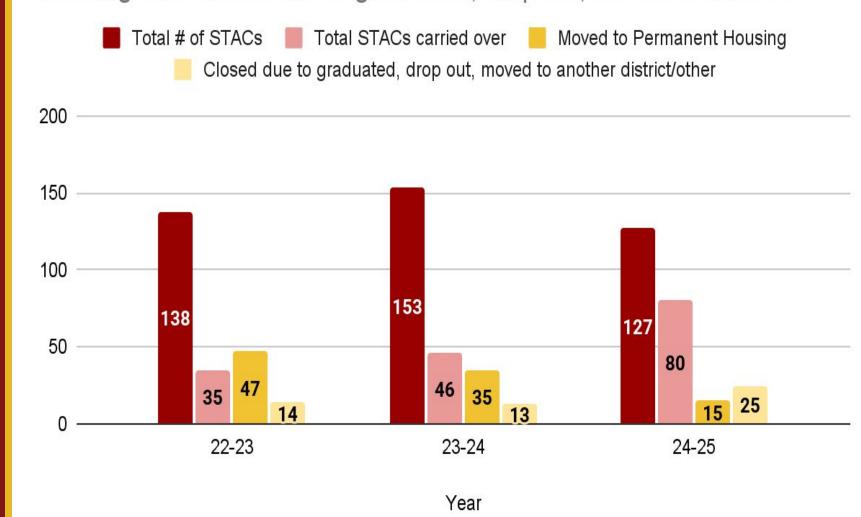
Position	22-23	23-24	24-25	25 - 26	Change
Special Education Teachers	133	132	131	131	0
School Counselors	23	23	23	23	0
School Psychologists	16	16	15	15	0
School Social Workers	14.5	16.5	18	18	0
Speech-Language Pathologists	18	18	19	19	0

How many of us?

Position	22-23	23-24	24-25	25-26	Change
School Nurses	21	19FT 2PT	19FT 2PT	19FT 2PT	0
Occupational Therapists	13	13	13	13	0
Physical Therapists	5.5	6.5	6.5	6.5	0

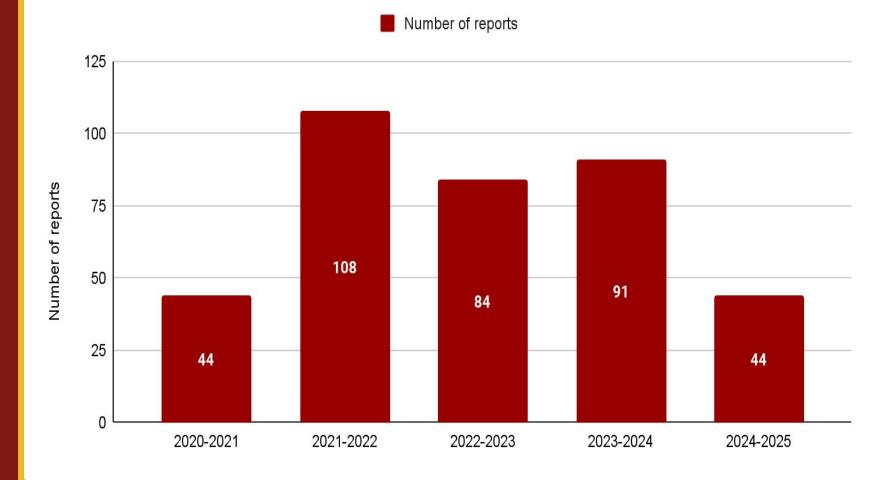
Student Security

Total # of STACs, Total STACs carried over, Moved to Permanent Housing and Closed due to graduated, drop out, moved to another



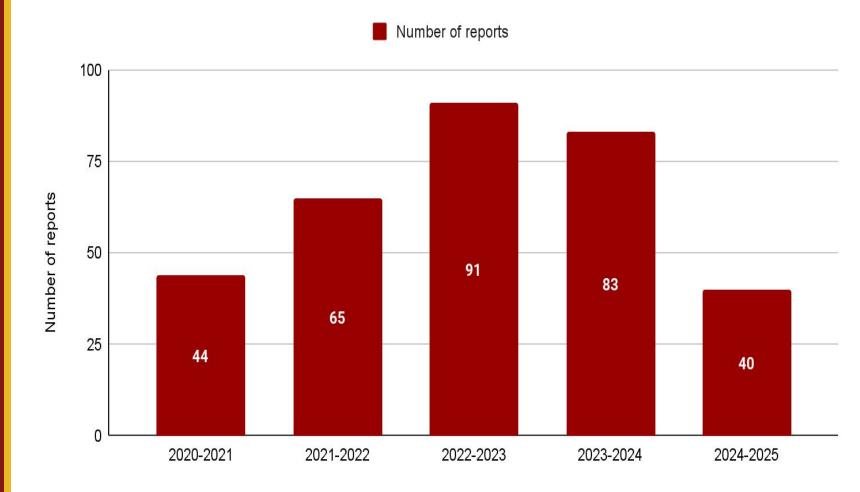
Student Security

CPS Reports



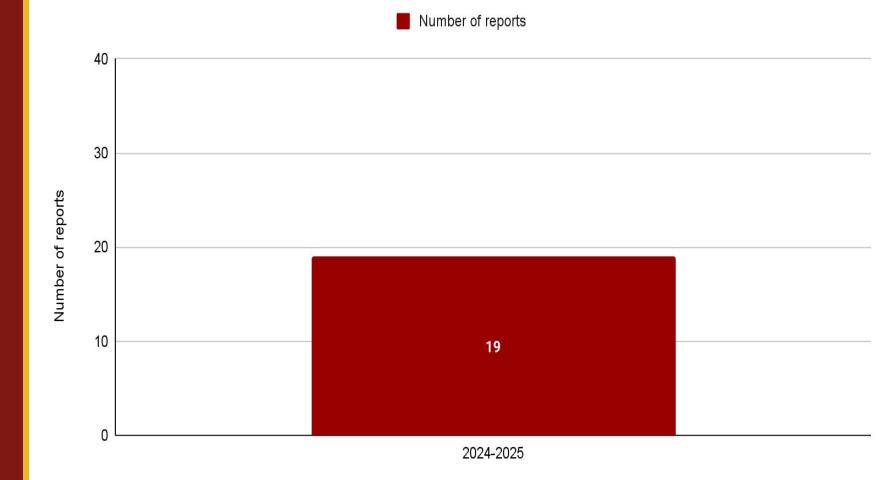
Student Safety

Self-Harm Risk Assessments



District Safety

Threat Assessments

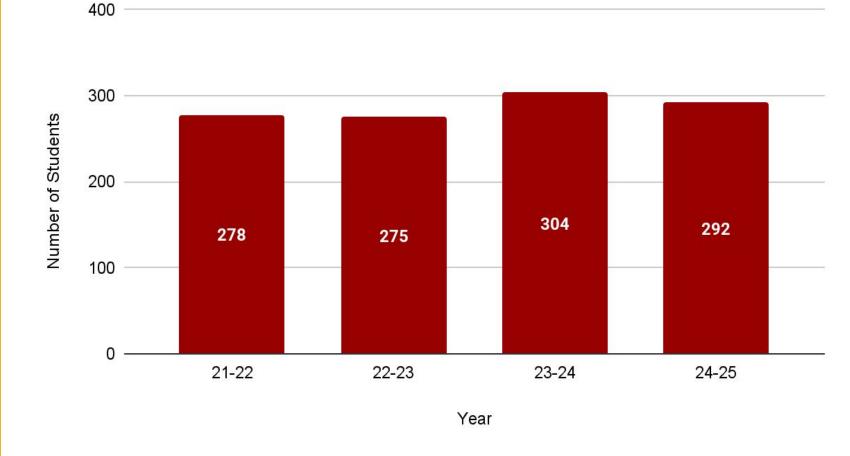


Counseling Support

Building	SWD	SWD%age	Total Enrollment	Clinical	Clinical Ratio
ASM	107	21.30%	502	2	251
BES	53	15.00%	353	1.5	235
NOX	60	16.90%	354	1.5	236
OPS	52	13.00%	399	2	200
TIS	50	11.90%	421	2	210
TRV	46	13.30%	344	2	172
VFE	124	18.70%	660	2	330
WST	70	19.40%	359	2	190
LMS	146	18.00%	811	7	116
UVMS	198	20.00%	987	6.6	129
AHS	374	15.10%	2465	24	102

Our Students

Total Number of CPSE Students

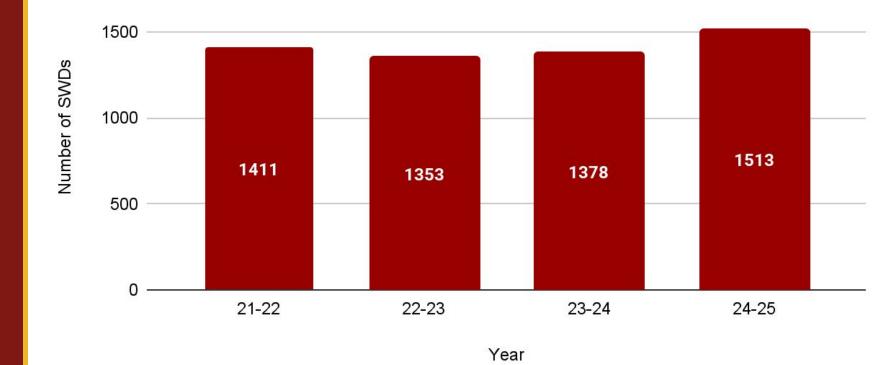


There are 28 pending CPSE referrals

Our Students

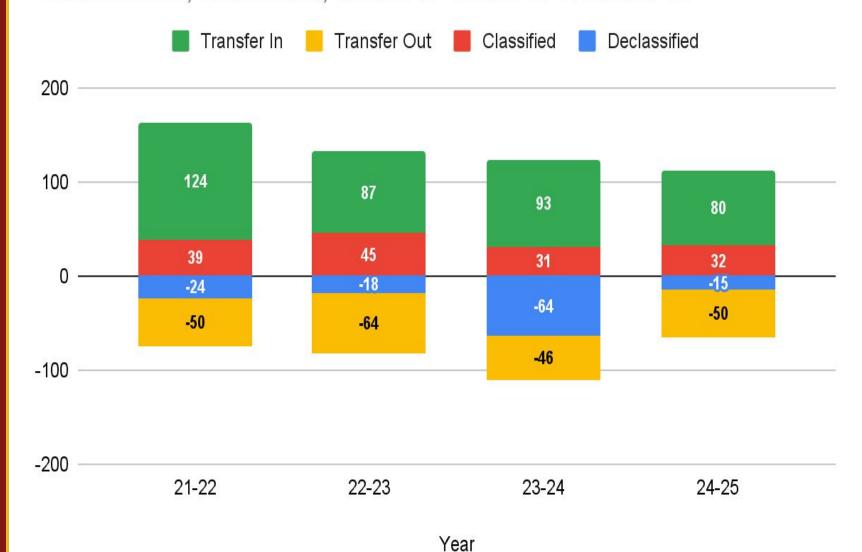
Total Number of Students with Disabilities

2000



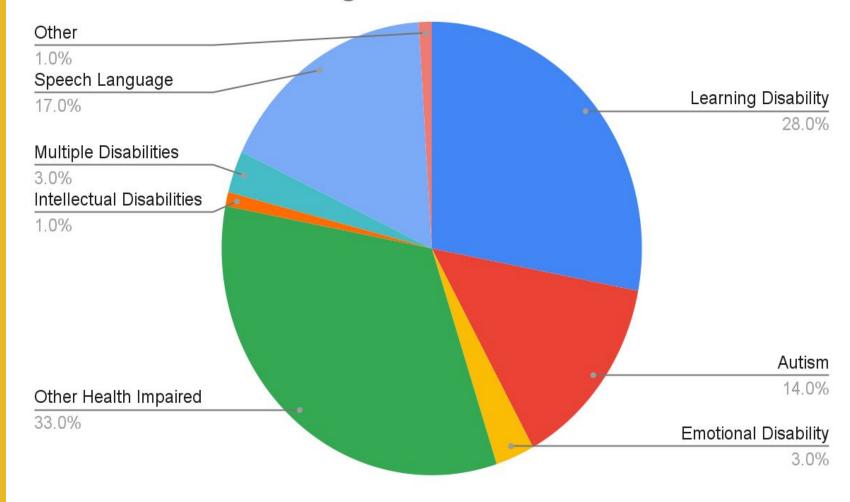
Our Students

Declassified, Classified, Transfer Out and Transfer In



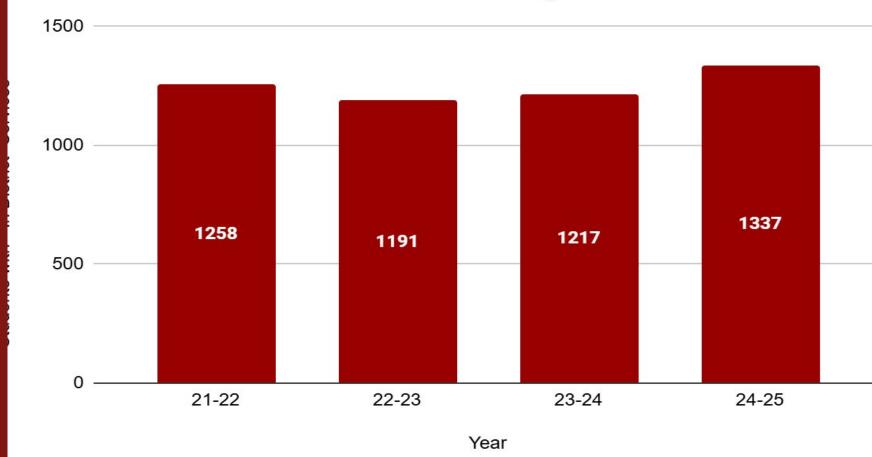
Our Students

Classification Percentages



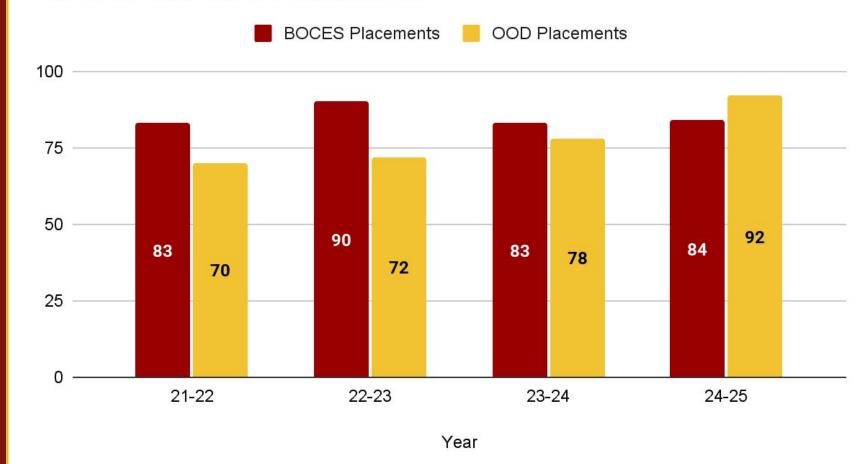
Our Students

Students with "In District" Services/Program



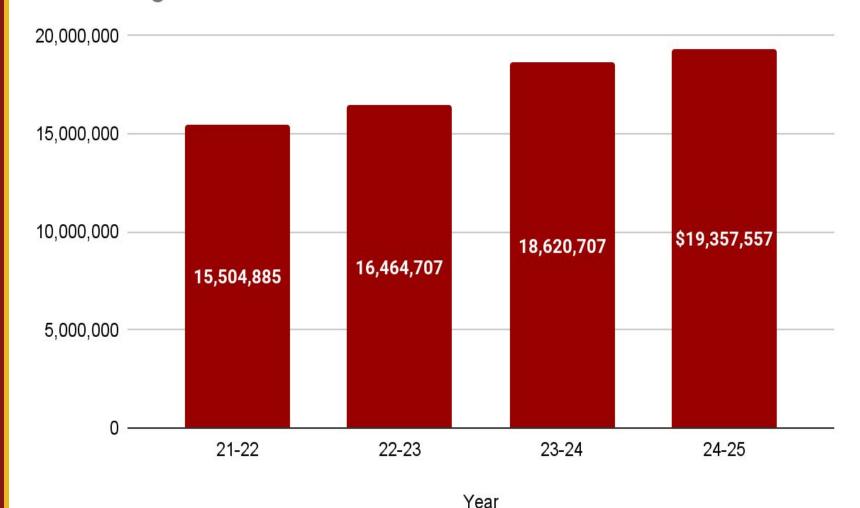
Our Students

BOCES and OOD Placements



Spending

PPS Budget



Planning Goals

Recommendations:

Reapportion staff to more closely align clinical ratios

New Primary (K-2) 12:1+1 Self-contained Class

New Secondary (6 - 8) Journeys 12:1+3 Self-contained Class

Modify RSP

Thank you

Any Questions?